Features & Benefits

Metal Shelves

Add class and utility to any bathroom or kitchen with our range of tile shelves available in both rectangular and triangular designs with options to tile-in or easy to install retrofit.

Standard finishes of Stainless Steel, Gold and Black complement any space or for ultimate flexibility we provide a RAL colour match service; have it your way with Genesis.

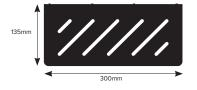




KBSTS - Straight Tile-In Shelf

- Flexible and simple Installation
- · Stainless Steel
- · Modern design with multiple finishes available
- · Durable stainless steel protection
- · Easy to clean
- 8 standard finishes
- · Powder coating available



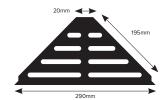




KBREV - Reversible Shelf

- Premium Design
- · Grade 304 stainless steel
- Reversible
- Tile in
- · Simple to install
- 8 standard finishes
- · Powder coating available













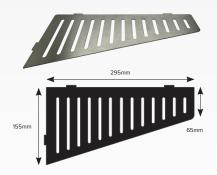


Features & Benefits

Metal Shelves

KBSWS - Wing Shelf

- · Tapered Corner Shelf
- · 1.8mm thickness
- · Retrofit installation
- Grade 304 stainless steel
- Sleek design
- · 8 standard finishes
- Powder coating available

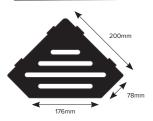




KBSDS - Diamond Shelf

- Unique Symmetrical Design
- · 1.8mm thick
- · Retrofit installation
- Grade 304 stainless steel
- 8 standard finishes
- · Powder coating available





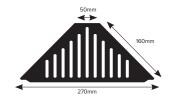


KBSSS & KBSSA

- · Retro-Fit Corner Shelf
- · Tile in or fitted respectively
- · Holes for drainage
- Fits in 90 degree corners
- · No drilling required
- Aluminium and stainless steel options









Stainless Steel Finishes

102 117 Matt

187 190 Brushed Gold Gold

ed 411

414 Bath

425 Sand

435 Dark

Aluminium Finishes

91 Bright 411 Silver Granite

414 Bath Stone 425 Sand Stone

435 Dark Granite











